

**Independent Auditor's Report and Financial Report** 

**December 31, 2021** 



## **Financial Report**

## **December 31, 2021**

## Management Report

Independent Auditor's Report

Consolidated Statement of Financial Position	1
Consolidated Statement of Operations and Accumulated Surplus	2
Consolidated Statement of Cash Flows	3
Consolidated Statement of Change in Net Debt	4
Notes to the Consolidated Financial Statements	5-22



#### Management's Responsibility for the Consolidated Financial Statements

The accompanying consolidated financial statements of the Corporation of the Municipality of East Ferris (the "Municipality") are the responsibility of the Municipality's management and have been prepared in accordance with Canadian Public Sector Accounting Standards established by the Public Sector Accounting Board of the Chartered Professional Accountants of Canada, as described in Note 1 to the consolidated financial statements.

The preparation of consolidated financial statements necessarily involves the use of estimates based on management's judgment, particularly when transactions affecting the current accounting period cannot be finalized with certainty until future periods.

The Municipality's management maintains a system of internal controls designed to provide reasonable assurance that assets are safeguarded, transactions are properly authorized and recorded in accordance with Canadian Public Sector Accounting Standards established by the Public Sector Accounting Board of the Chartered Professional Accountants of Canada, and reliable financial information is available on a timely basis for preparation of the consolidated financial statements. These systems are monitored and evaluated by management. Council meets with management and the external auditor to review the consolidated financial statements and discuss any significant financial reporting or internal control matters prior to their approval of the consolidated financial statements.

The consolidated financial statements have been audited by Baker Tilly SNT LLP, independent external auditor appointed by the Municipality. The accompanying Independent Auditor's Report outlines their responsibilities, the scope of their examination and their opinion on the Municipality's consolidated financial statements.

Chief Administrative Officer/Treasurer

August 9, 2022



Baker Tilly SNT LLP / s.r.l.

1850 Bond, Unit / Unité A North Bay, ON, Canada P1B 4V6 **T:** +1 705.494.9336

**F:** +1 705.494.8783

www.bakertilly.ca

#### **Independent Auditor's Report**

To the Members of Council, Inhabitants and Ratepayers of the Corporation of the Municipality of East Ferris

#### **Opinion**

We have audited the consolidated financial statements of the Corporation of the Municipality of East Ferris, which comprise the consolidated statement of financial position as at December 31, 2021, and the consolidated statements of operations and accumulated surplus, cash flows, and change in net debt for the year then ended, and notes to the consolidated financial statements, including a summary of significant accounting policies.

In our opinion, the accompanying consolidated financial statements present fairly, in all material respects, the consolidated financial position of the Corporation of the Municipality of East Ferris as at December 31, 2021, and its consolidated results of operations and its consolidated cash flows for the year then ended in accordance with Canadian Public Sector Accounting Standards.

#### **Basis for Opinion**

We conducted our audit in accordance with Canadian generally accepted auditing standards. Our responsibilities under those standards are further described in the Auditor's Responsibilities for the Audit of the Consolidated Financial Statements section of our report. We are independent of the Municipality in accordance with the ethical requirements that are relevant to our audit of the consolidated financial statements in Canada, and we have fulfilled our other ethical responsibilities in accordance with these requirements. We believe that the audit evidence we have obtained is sufficient and appropriate to provide a basis for our opinion.

ACCOUNTING • TAX • ADVISORY

Baker Tilly SNT LLP is a member of Baker Tilly Canada Cooperative, which is a member of the global network of Baker Tilly International Limited. All members of Baker Tilly Canada Cooperative and Baker Tilly International Limited are separate and independent legal entities.

COMPTABILITÉ · FISCALITÉ · SERVICES-CONSEILS

Baker Tilly SNT s.r.l. est membre de la Coopérative Baker Tilly Canada, qui fait partie du réseau mondial Baker Tilly International Limited. Les membres de la Coopérative Baker Tilly Canada et de Baker Tilly International Limited sont tous des entités juridiques distinctes et indépendantes.



#### **Independent Auditor's Report (continued)**

## Responsibilities of Management and Those Charged with Governance for the Consolidated Financial Statements

Management is responsible for the preparation and fair presentation of these consolidated financial statements in accordance with Canadian Public Sector Accounting Standards, and for such internal control as management determines is necessary to enable the preparation of consolidated financial statements that are free from material misstatement, whether due to fraud or error.

In preparing the consolidated financial statements, management is responsible for assessing the Municipality's ability to continue as a going concern, disclosing, as applicable, matters related to going concern and using the going concern basis of accounting unless management either intends to liquidate the Municipality or to cease operations, or has no realistic alternative but to do so.

Those charged with governance are responsible for overseeing the Municipality's financial reporting process.

#### Auditor's Responsibilities for the Audit of the Consolidated Financial Statements

Our objectives are to obtain reasonable assurance about whether the consolidated financial statements as a whole are free from material misstatement, whether due to fraud or error, and to issue an auditor's report that includes our opinion. Reasonable assurance is a high level of assurance, but is not a guarantee that an audit conducted in accordance with Canadian generally accepted auditing standards will always detect a material misstatement when it exists. Misstatements can arise from fraud or error and are considered material if, individually or in the aggregate, they could reasonably be expected to influence the economic decisions of users taken on the basis of these consolidated financial statements. As part of an audit in accordance with Canadian generally accepted auditing standards, we exercise professional judgment and maintain professional skepticism throughout the audit. We also:

- Identify and assess the risks of material misstatement of the consolidated financial statements, whether due to fraud or error, design and perform audit procedures responsive to those risks, and obtain audit evidence that is sufficient and appropriate to provide a basis for our opinion. The risk of not detecting a material misstatement resulting from fraud is higher than for one resulting from error, as fraud may involve collusion, forgery, intentional omissions, misrepresentations, or the override of internal control.
- Obtain an understanding of internal control relevant to the audit in order to design
  audit procedures that are appropriate in the circumstances, but not for the purpose
  of expressing an opinion on the effectiveness of the Municipality's internal
  control.



#### **Independent Auditor's Report (continued)**

## Auditor's Responsibilities for the Audit of the Consolidated Financial Statements (continued)

- Evaluate the appropriateness of accounting policies used and the reasonableness of accounting estimates and related disclosures made by management.
- Conclude on the appropriateness of management's use of the going concern basis of accounting and, based on the audit evidence obtained, whether a material uncertainty exists related to events or conditions that may cast significant doubt on the Municipality's ability to continue as a going concern. If we conclude that a material uncertainty exists, we are required to draw attention in our auditor's report to the related disclosures in the consolidated financial statements or, if such disclosures are inadequate, to modify our opinion. Our conclusions are based on the audit evidence obtained up to the date of our auditor's report. However, future events or conditions may cause the Municipality to cease to continue as a going concern.
- Evaluate the overall presentation, structure and content of the consolidated financial statements, including the disclosures, and whether the consolidated financial statements represent the underlying transactions and events in a manner that achieves fair presentation.
- Obtain sufficient appropriate audit evidence regarding the financial information of
  the entities or business activities within the Group to express an opinion on the
  consolidated financial statements. We are responsible for the direction, supervision
  and performance of the group audit. We remain solely responsible for our audit
  opinion.

We communicate with those charged with governance regarding, among other matters, the planned scope and timing of the audit and significant audit findings, including any significant deficiencies in internal control that we identify during our audit.

Baker Tilly SNT LLP

North Bay, Ontario August 9, 2022 CHARTERED PROFESSIONAL ACCOUNTANTS, LICENSED PUBLIC ACCOUNTANTS



**Consolidated Statement of Financial Position December 31, 2021** 

	2021	2020
Financial Assets		
Cash and cash equivalents (note 4)	\$ 1,418,398	\$ -
Taxes receivable	467,839	469,724
Accounts receivable (note 5)	509,139	2,557,630
Liabilities	2,395,376	3,027,354
Bank indebtedness (note 4)	-	244,460
Temporary borrowing (note 6)	1,200,000	<del>-</del>
Accounts payable and accrued liabilities (note 7)	1,326,212	524,978
Deferred revenues - other (note 8)	1,825	1,895
Deferred revenues - obligatory reserve fund (note 9)	10,901	288,429
Municipal debt (note 10)	1,609,186	1,576,747
Employee future benefits payable (note 11)	359,621	334,430
Landfill closure and post-closure (note 12)	298,812	286,870
	4,806,557	3,257,809
Net Debt	(2,411,181)	(230,455)
Non-Financial Assets		
Tangible capital assets (note 13)	22,120,441	17,629,757
Prepaid expenses	161,039	133,907
Inventories	86,871	54,867
	22,368,351	17,818,531
Accumulated Surplus (note 14)	<u>\$ 19,957,170</u>	\$ 17,588,076
Contingencies (note 15)		
Commitments (note 16)		

Approved by:

The accompanying notes are an integral part of these consolidated financial statements.



Consolidated Statement of Operations and Accumulated Surplus For The Year Ended December 31, 2021

	2021					2020
	]	Budget		Actual		Actual
		(Unaudited)				
<b>D</b>						
Revenues	•	- 000	Φ.	-06-000	Ф	<b>7</b> 022 610
Net taxation	\$	5,995,758	\$	5,965,232	\$	5,832,618
User charges		639,439		835,196		628,825
Government grants and transfers - Provincial		1,113,061		1,177,934		1,125,918
Government grants and transfers - Federal		-		-		26,200
Other		446,921		1,399,757	_	2,751,738
Total revenues		8,195,179		9,378,119	_	10,365,299
Expenses						
General government		1,640,545		1,757,007		2,227,406
Protection services		1,230,223		1,209,601		1,168,010
Transportation services		2,131,688		2,142,222		2,025,208
Environmental services		263,628		253,858		275,519
Health services		176,545		176,545		176,545
Social and family services		1,546,263		1,546,263		1,498,599
Recreation and cultural services		1,294,059		1,238,521		1,281,511
Planning and development		221,877		199,501		192,160
Total expenses		8,504,828		8,523,518		8,844,958
1		, ,		, , , , , , , , , , , , , , , , , , , ,		, , ,
Annual surplus (deficit) before other		(309,649)		854,601		1,520,341
Other						
Government grants and transfers related						
to capital - Provincial		355,324		723,398		50,000
Government grants and transfers related		,		1 _ 2 , 2 2 2		,
to capital - Federal		790,520		791,095		578,733
1		1,145,844		1,514,493		628,733
	<u> </u>			_		_
Annual surplus		836,195		2,369,094		2,149,074
Accumulated surplus, beginning of year	1	7,588,076		17,588,076		15,439,002
Accumulated surplus, end of year	<b>\$</b> 1	8,424,271	2	19,957,170	\$	17,588,076
recumulated surprus, end or year	ΨΙ	0,747,411	Ψ	17,751,110	Ψ	11,200,010

The accompanying notes are an integral part of these consolidated financial statements.



Consolidated Statement of Cash Flows For The Year Ended December 31, 2021

	2021	2020
Operating transactions Annual surplus	\$ 2,369,094	\$ 2,149,074
Cash and cash equivalents provided by (applied to)		
Non-cash items:		
Increase in employee future benefits payable	25,191	16,520
Increase in landfill closure and post-closure costs	11,942	11,876
Amortization of tangible capital assets	1,126,154	1,151,716
Gain on disposal of tangible capital assets	(913,767)	(14,000)
Change in non-cash working capital balances	, ,	, , ,
(Increase) decrease in taxes receivable	1,885	(15,714)
(Increase) decrease in accounts receivable	2,048,491	(1,589,936)
Increase (decrease) in accounts payable and accrued	, ,	( , , , ,
liabilities	801,233	(103,853)
Increase (decrease) in deferred revenues - other	(70)	51
Decrease in deferred revenues - obligatory reserve	. ,	
fund	(277,528)	(177,835)
Increase in prepaid expenses	(27,132)	(12,562)
(Increase) decrease in inventories	(32,004)	9,773
Cash and cash equivalents provided by operating transactions	5,133,489	1,425,110
Capital transactions		
Acquisition of tangible capital assets	(5,688,171)	(1,359,440)
Proceeds on disposal of tangible capital assets	985,100	14,000
Cash and cash equivalents applied to capital transactions	(4,703,071)	(1,345,440)
Financing transactions		
Municipal debt issued	400,000	-
Municipal debt repaid	(367,560)	(361,415)
Temporary borrowings issued	1,200,000	
Cash and cash equivalents provided by (applied to) financing		
transactions	1,232,440	(361,415)
Increase (decrease) in cash and cash equivalents	1,662,858	(281,745)
Cash and cash equivalents (bank indebtedness), beginning of year	(244,460)	37,285
Cash and cash equivalents (bank indebtedness), end of year	\$ 1,418,398	\$ (244,460)

# **Corporation of the Municipality of East Ferris** Consolidated Statement of Change in Net Debt



For The Year Ended December 31, 2021

	2021	2021	2020
	 Budget	Actual	Actual
	(Unaudited)		
Annual surplus	\$ 836,195	\$ 2,369,094	\$ 2,149,074
Amortization of tangible capital assets	1,126,154	1,126,154	1,151,716
Proceeds on disposal of tangible capital assets		985,100	14,000
Gain on disposal of tangible capital assets	-	(913,767)	(14,000)
Acquisition of tangible capital assets	(2,763,650)	(5,688,171)	(1,359,440)
Change in prepaid expenses	-	(27,132)	(12,562)
Change in inventories	 	(32,004)	9,773
Decrease (increase) in net debt	(801,301)	(2,180,726)	1,938,561
Net debt, beginning of year	 (230,455)	(230,455)	(2,169,016)
Net debt, end of year	\$ (1,031,756)	\$ (2,411,181)	\$ (230,455)

Notes to the Consolidated Financial Statements December 31, 2021



#### 1. Significant Accounting Policies

These consolidated financial statements of the Municipality are the representation of management prepared in accordance with accounting policies recommended by the Public Sector Accounting Board of the Chartered Professional Accountants of Canada. Since precise determination of many assets and liabilities is dependent upon future events, the preparation of periodic consolidated financial statements necessarily involves the use of estimates and approximations. These have been made using careful judgement.

#### (a) Basis of Consolidation

(i) These consolidated financial statements reflect the financial assets, liabilities, non-financial assets, accumulated surplus, revenues and expenses of the Municipality and include the activities of all committees of Council and of the Bibliothèque East Ferris Public Library.

All interfund assets and liabilities and revenues and expenses have been eliminated.

#### (ii) Non-Consolidated Entities

The following joint local boards are not consolidated:

North Bay Parry Sound District Health Unit District of Nipissing Social Services Administration Board East Nipissing District Home for the Aged

#### (iii) Accounting for School Board Transactions

The Municipality is required to collect and remit education support levies in respect of residential and other properties on behalf of the area school boards. The Municipality has no jurisdiction or control over the school boards operations. Therefore, taxation, other revenues, expenses, assets and liabilities with respect to the operations of the school boards are not reflected in the accumulated surplus of these consolidated financial statements.

#### (b) Basis of Accounting

#### (i) Accrual Basis

The accrual basis of accounting recognizes revenues as they become available and measurable; expenses are recognized as they are incurred and measurable as a result of receipt of goods or services and the creation of a legal obligation to pay.

Notes to the Consolidated Financial Statements December 31, 2021



#### 1. Significant Accounting Policies (Continued)

#### (b) Basis of Accounting (Continued)

#### (ii) Cash and Cash Equivalents

The Municipality's policy is to disclose bank balances under cash and cash equivalents, including bank overdrafts with balances that fluctuate frequently from being positive to overdrawn and term deposits with maturities of three months from the date of acquisition or less or those that can be readily convertible to cash.

#### (iii) Deferred Revenues

Deferred revenues represent user charges and fees that have been collected for which the related services have yet to be performed. Revenue is recognized in the period when the services are performed.

#### (iv) Employee Future Benefits

The Municipality makes contributions to the Ontario Municipal Employees Retirement Fund (OMERS) which is a multi-employer contributory defined benefit program with contributions expensed as incurred. The costs of other retirement benefits are determined using the projected benefit method prorated on services and management's best estimate of retirement ages of employees and health benefits costs. The liabilities are discounted using current interest rates on long-term bonds.

#### (v) Landfill Closure and Post-Closure

The estimated costs to close and maintain solid waste landfill sites are based on estimated future expenses in current dollars, adjusted for estimated inflation, and are charged to operations as the landfill site's capacity is used.

Notes to the Consolidated Financial Statements December 31, 2021



#### 1. Significant Accounting Policies (Continued)

#### (b) Basis of Accounting (Continued)

#### (vi) Segmented Information

The Municipality reports its segmented information on functional areas and programs in its consolidated financial statements similar to reporting reflected as part of the Ontario Financial Information Return. These functional areas represent segments for the Municipality:

General Government

General government is comprised of Council, administration, and Ontario Property Assessment.

**Protection Services** 

Protection is comprised of police, fire and other protective services.

Transportation Services

Transportation services are responsible for road maintenance, culverts, bridges, winter control and streetlights.

Environmental Services

Environmental services include waste and recycling services.

Health Services

Health services include public health services and cemetery services.

Social and Family Services

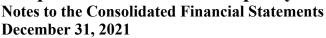
Social and family services include social assistance, long-term care, paramedic services, social housing and child care services.

Recreation and Cultural Services

Recreation and cultural services include parks and recreation, recreation facilities, culture and libraries.

Planning and Development

Planning and development manages development for residential and business interests as well as services related to the Municipality's economic development programs.





#### 1. Significant Accounting Policies (Continued)

#### (b) Basis of Accounting (Continued)

#### (vii) Non-Financial Assets

Non-financial assets are not available to discharge existing liabilities and are held for use in the provision of services. They have useful lives extending beyond the current year and are not intended for sale in the ordinary course of operations. The change in non-financial assets during the year, together with the annual surplus, provides the Consolidated Change in Net Debt for the year.

#### i) Tangible Capital Assets

Tangible capital assets are recorded at cost which includes all amounts that are directly attributable to acquisition, construction, development or betterment of the asset. The cost, less residual value, of the tangible capital assets are amortized on a straight-line basis over their estimated useful lives as follows:

Land improvements	15 to 30 years
Roads and bridges	10 to 60 years
Buildings	25 to 75 years
Machinery and equipment	5 to 25 years
Vehicles	10 to 25 years
Computer hardware and software	4 to 10 years

No amortization is recorded in the year of acquisition.

Assets under construction are not amortized until the asset is available for productive use.

Tangible capital assets received as contributions are recorded at their fair value at the date of receipt and also are recorded as revenue.

#### ii) Inventories

Inventories held for consumption are recorded at the lower of cost and replacement cost.

#### iii) Prepaid Expenses

Prepaid expenses represent amounts paid in advance for a good or service not yet received. The expense is recognized once the goods have been received or the services have been performed.

Notes to the Consolidated Financial Statements December 31, 2021



#### 1. Significant Accounting Policies (Continued)

#### (b) Basis of Accounting (Continued)

#### (viii) Taxation and Other Revenues

Property tax billings are prepared by the Municipality based on assessment rolls issued by the Municipal Property Assessment Corporation ("MPAC") and in accordance with the provisions of the Municipal Act, 2001. Tax rates are established annually by Council, incorporating amounts to be raised for local services and amounts the Municipality is required to collect on behalf of the Province of Ontario in respect of education taxes.

A normal part of the assessment process is the issue of supplementary assessment rolls which provide updated information with respect to changes in property assessment. Once a supplementary assessment roll is received, the Municipality determines the taxes applicable and renders supplementary tax billings. Taxation revenues are recorded at the time tax billings are issued.

Assessment and the related property taxes are subject to appeal. Tax adjustments as a result of appeals are recorded when the result of the appeal process is known or based on management's best estimates.

The Municipality is entitled to collect interest and penalties on overdue taxes. These revenues are recorded in the period the interest and penalties are levied.

Other income is recognized as revenue when earned. Fines and fees are recognized as revenue when collected.

#### (ix) Government Grants and Transfers

Government grants and transfers are recognized in the financial statements in the period in which events giving rise to the transfer occurs, providing the transfers are authorized, any eligibility criteria have been met, and reasonable estimates of the amounts can be made, except when and to the extent that stipulations associated with the transfer give rise to a liability. Transfers are recognized as deferred revenue when transfer stipulations give rise to a liability. The transfer revenue is recognized in the statement of operations as the stipulations giving rise to the liabilities are settled.

Notes to the Consolidated Financial Statements December 31, 2021



#### 1. Significant Accounting Policies (Continued)

#### (b) Basis of Accounting (Continued)

#### (x) Estimates

The preparation of consolidated financial statements in conformity with Canadian Public Sector Accounting Standards requires management to make estimates and assumptions. These estimates and assumptions are based on management's best information and judgment and may differ significantly from actual results.

In March 2020, the World Health Organization declared coronavirus COVID-19 a global pandemic. This contagious disease outbreak and measures introduced at various levels of government to curtail the spread of the virus, such as travel restrictions, closures of non-essential municipal and private operations, imposition of quarantines and social distancing has adversely affected workforces, customers, economies and financial markets globally, potentially leading to an economic downturn. It has also disrupted the normal operations of many entities. This outbreak could adversely impact the results of the Municipality's operations. The extend of the impact of this outbreak and related containment measures on the Municipality's operations cannot be reliably estimated at this time.

#### 2. Measurement Uncertainty

Certain items recognized in the consolidated financial statements are subject to measurement uncertainty. The recognized amounts of such items are based on the Municipality's best information and judgment.

- The amounts recorded for landfill closure and post-closure care depend on estimates of usage, remaining life and capacity. The provision for future closure and post-closure costs also depends on estimates of such costs.
- The amounts recorded for amortization and opening costs of tangible capital assets are based on estimates of useful life, residual values and valuation rates.
- The amounts recorded for retirement allowances are based on estimates of retirement ages of employees and health benefit costs.

By their nature, these estimates are subject to measurement uncertainty and the effect on the consolidated financial statements of changes in such estimates in future periods could be significant.

Notes to the Consolidated Financial Statements December 31, 2021



#### 3. Future Accounting Pronouncements

These standards and amendments were not effective in the year ended December 31, 2021, and have therefore not been applied in preparing these consolidated financial statements. Management is currently assessing the impact of the following accounting standards updates on the future consolidated financial statements.

Section PS 3450 - Financial Instruments, establishes recognition, measurement, and disclosure requirements for derivative and non-derivative financial instruments for public sector entities. The standard requires fair value measurement of derivatives and portfolio investments that are equity instruments quoted in an active market. All other non-derivative financial instruments will be measured at cost or amortized cost. A government can elect to record other financial assets or liabilities on a fair value basis, if they manage and evaluate the asset and liability groups on that basis. Unrealized gains and losses are represented in the new statement of re-measurement gains and losses. New requirements clarify when financial liabilities can be de-recognized. Disclosure of the nature and extent of risks arising from holding financial instruments is also required. This section is effective for fiscal years beginning on or after April 1, 2022. Early adoption is permitted.

Section PS 1201 - Financial Statement Presentation, was issued in June 2011. This standard requires entities to present a new statement of re-measurement gains and losses separate from the statement of operations. This new statement includes unrealized gains and losses arising from re-measurement of financial instruments and items denominated in foreign currencies and any other comprehensive income that arises when a government includes the results of government business enterprises and partnerships. This section is effective for fiscal years beginning on or after April 1, 2022 and applies when PS 2601 and PS 3450 are adopted.

Section PS 2601 - Foreign Currency Translation, was issued in June 2011 and replaces the existing Section PS 2600. This standard has been revised to ensure consistency with the financial instruments standard. The standard requires that non-monetary items denominated in foreign currency that are included in the fair value category are adjusted to reflect the exchange rate at the financial statement date. Unrealized exchange gains and losses are presented in the new statement of re-measurement gains and losses. This section is effective for fiscal years beginning on or after April 1, 2022. Early adoption is permitted.

Section PS 3280 - Asset Retirement Obligations, was issued in August 2018. This standard establishes standards on how to account for and report a liability for asset retirement obligations. It defines which activities would be included in a liability for retirement of a tangible capital asset, establishes when to recognize and how to measure a liability for an asset retirement obligation and provides the related financial statement presentation and disclosure requirements. This section is effective for fiscal years beginning on or after April 1, 2022. Early adoption is permitted.

Notes to the Consolidated Financial Statements December 31, 2021



#### 4. Cash and Cash Equivalents (Bank Indebtedness)

	2021	2020
Cash Outstanding cheques	\$ 1,490,545 (72,147)	\$ 267,608 (512,068)
	<u>\$ 1,418,398</u>	\$ (244,460)

The Municipality has authorized credit facilities totalling \$1,800,000, which is unsecured. As at December 31, 2021, the Municipality has utilized \$0 (2020 - \$0). The interest is calculated at the bank's prime lending rate.

#### 5. Accounts Receivable


	2021	
Federal	\$ 429,000	\$ 56,935
Province of Ontario	2,051	1,466
Other Municipalities	12,668	5,732
Other	65,420	2,493,497
	\$ 509,139	\$ 2,557,630

#### 6. Temporary Borrowing

The Municipality has undertaken construction of a new municipal office, which is being financed by Ontario Infrastructure and Lands Corporation (OILC). The credit facility is limited to \$4,800,000, bearing interest at a floating rate established by OILC annually. Upon completion of construction the loan will be converted to municipal debt. At December 31, 2021 the outstanding balance of draws against the credit facility was \$1,200,000.

#### 7. Accounts Payable and Accrued Liabilities

	2021	_	2020
Federal	\$ 29,593	\$	32,638
Province of Ontario	39,491		26,239
Trade payables	276,788		339,522
Accrued liabilities	980,340	_	126,579
	<u>\$ 1,326,212</u>	\$	524,978





#### 8. Deferred Revenues - Other

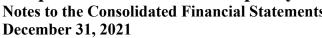
	Balance as at December 30, 2020		Amounts received during the year	as re duri	egnized venues ng the ear	De	ance as at cember , 2021
Library	\$	1,895	\$ -	\$	70	\$	1,825

#### 9. Deferred Revenues - Obligatory Reserve Fund

A requirement of the Chartered Professional Accountants Canada Public Sector Accounting Handbook, is that obligatory reserve funds be reported as deferred revenue. This requirement is in place as legislation and external agreements restrict how these funds may be used and under certain circumstances these funds may possibly be refunded. The balance in the obligatory reserve funds of the Municipality are summarized below:

	Ι	lance as at December 30, 2020	Amounts received during the year	as	ecognized s revenues luring the year	D	ance as at ecember 1, 2021
Federal gas tax Safe restart	\$	185,648 102,781	\$ 605,447 87,845	\$	791,095 179,725	\$	- 10,901
Total Deferred Revenues - Obligatory Reserve Fund	\$	288,429	\$ 693,292	\$	970,820	\$	10,901

# **Corporation of the Municipality of East Ferris Notes to the Consolidated Financial Statements**





### 10. Municipal Debt

Debenture loan, repayable in semi-annual instalments	2021	2020
of \$13,689, including interest at the fixed rate of 1.9%, matured December 20, 2021	\$ -	\$ 26,993
Debenture loan, repayable in semi-annual instalments of \$45,283, including interest at the fixed rate of 2.34%, maturing August 15, 2022	89,000	175,954
Debenture loan, repayable in monthly instalments of \$10,000 plus interest at a rate of 2.58%, maturing December 17, 2022	120,000	240,000
Term loan, repayable in monthly instalments of \$2,840, including interest at the fixed rate of 3.40%, maturing December 1, 2026	400,000	-
Debenture loan, repayable in semi-annual instalments of \$34,781, including interest at the fixed rate of 2.57%, maturing December 20, 2026	324,445	384,509
Debenture loan, repayable in semi-annual instalments of \$35,864, including interest at the fixed rate of \$2.86%, maturing August 15, 2027	392,894	452,112
Debenture loan, repayable in semi-annual instalments of \$12,055, including interest at the fixed rate of 3.33%, maturing December 20, 2036	282,847	297,179
	\$ 1,609,186	\$ 1,576,747

Principal instalments required to be paid over the next five years are as follows:

2022	\$ 367,158
2023	162,722
2024	167,419
2025	172,254
2026	465,778
Thereafter	 273,855
Total	\$ 1,609,186

Notes to the Consolidated Financial Statements December 31, 2021



#### 11. Employee Future Benefits Payable

The Municipality provides certain employee benefits which will require funding in future periods, as follows:

	2021	2020
Vacation pay Retirement allowance	\$ 187,548 172,073	\$ 176,493 157,937
	\$ 359,621	\$ 334,430

The vacation pay liability is accrued using the actual rate of pay at year end and the retirement allowance is accrued using a discount rate of 2.71% (2020 - 2.60%).

#### 12. Landfill Closure and Post-Closure

Under environmental law, there is a requirement for closure and post-closure maintenance of solid waste landfill sites. This requirement is to be provided for over the estimated remaining life of the landfill site based on usage. The reported liability is based on estimates and assumptions with respect to events extending over an extended period using the best information available to management. Future events may result in significant changes to the estimated total expenses, capacity used or total capacity and the estimated liability, and would be recognized prospectively, as a change in estimate, when applicable.

The current landfill site is expected to reach capacity in approximately 2083. The main components of the landfill closure plan are final capping using selected specific layers of earthen materials based on an engineered cap design and implementation of a drainage management plan. The post-closure maintenance requirements will involve cap maintenance, installation of monitoring wells, groundwater monitoring, inspections and annual reports.

The estimated liability for this maintenance is the present value of future cash flows associated with closure and post-closure costs discounted using the Municipality's estimated average borrowing rate of 2.71% (2020 - 2.60%). The change in liability is recorded based on the capacity of the landfill used to date. The recorded liability is \$298,812 (2020 - \$286,870) based on a total estimated liability in the future of \$982,295 (2020 - \$980,091), leaving an amount of \$683,483 (2020 - \$693,221) to be recognized over the remaining expected life of the landfill site. The liability is currently unfunded and is expected to be funded through budget allocations to a landfill reserve over the remaining life of the landfill.

The estimated remaining capacity of the site is approximately 70% (2020 - 71%) of its estimated capacity or 242,000 (2020 - 246,000) tonnes, and its remaining life is approximately 62 years (2020 - 63 years). Post-closure care is estimated to continue for a period of approximately 25 years.

# **Corporation of the Municipality of East Ferris Notes to the Consolidated Financial Statements**

**December 31, 2021** 



### 13. Tangible Capital Assets

	Cost			Accumulated Amortization				Net Book Value		
	Balance, beginning of year	Additions	Transfers / Disposals	Balance, end of year	Balance, beginning of year	<u>Amortization</u>	Disposals	Balance, end of year	December 31, 2021	December 31 2020
Land	\$ 767,498	\$ -	\$ (67,270)	\$ 700,228	\$ -	\$ -	\$ -	\$ -	\$ 700,228	\$ 767,498
Land improvements	696,478	17,596		714,074	442,297	34,084	-	476,381	237,693	254,181
Roads and bridges	15,388,270	876,541	-	16,264,811	9,642,224	687,205	-	10,329,429	5,935,382	5,746,046
Buildings	10,811,700	951,006	-	11,762,706	2,966,637	182,988	-	3,149,625	8,613,081	7,845,063
Machinery and equipment	1,491,655	195,555	(79,892)	1,607,318	608,926	74,452	(75,829)	607,549	999,769	882,729
Vehicles	1,953,674	-	-	1,953,674	599,855	133,889	-	733,744	1,219,930	1,353,819
Computer hardware and software	130,029	-	-	130,029	38,135	13,536	-	51,671	78,358	91,894
Work in progress	688,527	3,647,473		4,336,000					4,336,000	688,527
	\$ 31,927,831	\$ 5,688,171	\$ (147,162)	\$ 37,468,840	\$ 14,298,074	\$ 1,126,154	\$ (75,829)	\$ 15,348,399	\$ 22,120,441	\$ 17,629,757

Notes to the Consolidated Financial Statements December 31, 2021



### 14. Accumulated Surplus

	2021	2020
Surplus		
Invested in tangible capital assets General (see note (a) below) Bibliothèque East Ferris Public Library Unfunded Liabilities Municipal debt Landfill closure and post-closure Employee future benefits payable Total surplus	\$ 22,120,441 (1,345,075) 26,715 (1,609,186) (298,812) (359,621) 18,534,462	\$ 17,629,757 611,146 18,512 (1,576,747) (286,870) (334,430) 16,061,368
Reserves		
Special purpose reserves Operating budget contingency Vacation pay Tax stabilization Retirement allowances Operating stabilization Sustainable capital stabilization Municipal office Active transportation Cassellholme redevelopment Parkland dedication Total reserves	60,000 121,744 154,039 223,332 280,000 157,051 351,792 25,000 - 49,750 1,422,708	60,000 121,744 154,039 223,332 280,000 157,051 351,792 - 150,000 28,750 1,526,708
Accumulated Surplus	\$ 19,957,170	\$ 17,588,076

## (a) General Surplus (Deficit):

The general surplus (deficit) of (1,345,075) (2020 - (1,146)) at the end of the year is comprised of the following:

	<u>2021</u>	2020
Opening balance	\$ 611,146	\$ (1,482,135)
Annual surplus	2,369,094	2,149,074
Transfer from reserves	104,000	489,689
Net change in tangible capital assets	(4,490,684)	(207,724)
Increase (decrease) in unfunded liabilities	69,572	(333,019)
Bibliothèque East Ferris Public Library surplus	(8,203)	(4,739)
Closing balance	<u>\$ (1,345,075)</u>	\$ 611,146

Notes to the Consolidated Financial Statements December 31, 2021



#### 15. Contingencies

#### **Legal Matters**

The Municipality is involved in certain legal matters and litigations, the outcomes of which are not presently determinable. The loss, if any, from these contingencies will be accounted for in the periods in which the matters are resolved.

Council is of the opinion that it is unlikely that any liability, to the extent not provided by insurance or otherwise, would be material in relation to the Municipality's consolidated financial position.

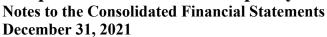
#### **Contaminated Sites**

The Municipality has identified a potential liability for a contaminated site known as the St. Theresa School Site. It is not possible at this time to determine the amount, if any, of any liability or remediation costs that may be required. The loss, if any, from this contingency will be accounted for in the period in which the liability can be reasonably estimated.

#### 16. Commitments

During 2004, the Municipality passed a resolution committing to pay \$75,000 per year for 10 years for the North Bay Regional Health Centre Hospital capital project. A formal agreement has been executed and payments commenced in May 2008. In May 2011, this resolution was revised and the remaining payments of \$525,000 will be paid over the next 10 years. In April 2015, this resolution was revised and the remaining payments of \$315,000 will be paid over the next 8 years. In May 2018, this resolution was revised and the remaining payments of \$236,250 will be paid over the next 10 years. The remaining balance of the commitment as at December 31, 2021 is \$136,250 (2020 - \$161,250).

The Municipality entered into contracts for the design and construction of a new municipal office and medical centre for approximately \$6,932,924 plus applicable taxes. At December 31, 2021, there was approximately \$3,464,298 plus applicable taxes remaining to be completed.





#### 16. Commitments (Continued)

#### **Equipment Lease**

Under the terms of operating leases for equipment and services, the Municipality is committed to make minimum payments as follows:

2022	\$ 10	,301
2023	10	,301
2024	4	,141
2025	4	,141
2026	3	<u>,661</u>
	\$ 32	,545

### 17. Operations of School Boards

Further to note 1(a)(iii), the taxation, other revenues, and expenses of the school boards are comprised of the following:

	2021	2020
Taxation and user charges	<u>\$ 1,169,399</u>	\$ 1,167,621
Total amounts received or receivable	1,169,399	1,167,621
Requisitions	1,169,399	1,167,621
	<u>\$ - </u>	\$ -

Notes to the Consolidated Financial Statements December 31, 2021



#### 18. Pension Agreements

The Municipality makes contributions to the Ontario Municipal Employees Retirement Fund (OMERS), which is a multi-employer plan, on behalf of all qualifying members of its staff. The plan is a defined benefit plan which specifies the amount of the retirement benefit to be received by the employees based on the length of service and rates of pay. The OMERS Administration Corporation Board of Directors, representing plan members and employers, is responsible for overseeing the management of the pension plan, including investment of the assets and administration of the benefits. OMERS provides pension services to approximately 541,000 active and retired members and approximately 1,000 employers.

Each year an independent actuary determines the funding status of OMERS Primary Pension Plan ('the Plan') by comparing the actuarial value of invested assets to the estimated present value of all pension benefits that members have earned to date. On December 31, 2021, the estimated accrued pension obligation for all members of the Plan was \$119,342 million (2020 - \$111,820 million). The Plan had an actuarial value of net assets at that date of \$116,211 million (2020 - \$108,609 million) indicating an actuarial deficit of \$3,131 million (2020 - \$3,211 million). The Plan is a multi-employer plan, therefore any pension plan surpluses or deficits are a joint responsibility of Ontario municipal organizations and their employees. As a result, the Municipality does not recognize any share of the OMERS pension surplus or deficit.

The amount contributed by the Municipality to OMERS for 2021 was \$162,328 (2020 - \$161,110) for current services and is included as an expense on the Consolidated Statement of Operations and Accumulated Surplus.

On January 1, 2021 the yearly maximum pension earnings increased to \$61,600 from \$58,700 in 2020. The contributions are calculated at a rate of 9.0% (2020 - 9.0%) for amounts up to the yearly maximum pension earnings stated above and at a rate of 14.6% (2020 - 14.6%) for amounts above the yearly maximum pension earnings.

#### 19. Subsequent Event

In March 2022, the Municipality passed a by-law authorizing the signing of a Guarantee and Postponement of Claims Agreement with Ontario Infrastructure and Lands Corporation for the redevelopment of Cassellholme (East Nipissing District Home for the Aged). Under the agreement, the total construction cost of \$57,695,599 will be financed by the creditor, Ontario Infrastructure and Lands Corporation. Should the debtor, The Board of Management for the District of Nipissing East fail to make payments on the debt, then the nine participating municipal guarantors will each be responsible for repayment of the debt up to their maximum guaranteed proportions per the Postponement of Claims Agreement. The Municipality's guaranteed proportion of this debt is \$4,298,322 (7.45%).

Notes to the Consolidated Financial Statements December 31, 2021



#### 20. Budget Figures

Budget figures have been provided for comparison purposes and have been derived from the budget approved by Council. The budget approved by Council is developed in accordance with the provincially mandated funding model for municipalities and is used to manage program spending within the guidelines of the funding model. Given differences between the funding model and generally accepted accounting principles for local governments established by the Public Sector Accounting Board, the budget figures presented have been adjusted to conform with the basis of accounting that is used to prepare the consolidated financial statements. The budget figures are unaudited.

#### 21. Comparative Figures

The presentation of certain accounts of the previous year has been changed to conform with the presentation adopted for the current year.

# **Corporation of the Municipality of East Ferris Notes to the Consolidated Financial Statements**

**December 31, 2021** 



### 22. Segmented Information

	General Government	Protection Services	Transportation Services	Environmental Services	Health Services	Social and Family Services	Recreation and Cultural Services	Planning and Development	2021 Total	2020 Total
Revenues										
Net taxation	\$ 1,229,651	\$ 846,546	\$ 1,499,246	\$ 177,664	\$ 123,556	\$ 1,082,161	\$ 866,786	\$ 139,622	\$ 5,965,232	\$ 5,832,618
User charges	73,657	160,298	-	408,890	-	105.051	104,129	88,222	835,196	628,825
Government grants and transfers - Provincial Government grants and transfers - Federal	211,295	149,060	257,620	91,109	21,231	185,951	234,832	26,836	1,177,934	1,125,918 26,200
Other	1,289,457	6,000	74,369	-	-	-	29,931	-	1,399,757	2,751,738
Total Revenues	2,804,060	1,161,904	1,831,235	677,663	144,787	1,268,112	1,235,678	254,680	9,378,119	10,365,299
Expenses										
Salary, wages and employee benefits	768,607	348,732	696,328	-	-	-	645,639	114,927	2,574,233	2,363,593
Materials, contracted services, rents, and	0.00.404	42- 60-	<b></b> 044				20124	0.44		2 000 742
financial expenses	960,131	135,685	627,841	253,858	- 156 545	1 546 262	394,364	84,574	2,456,453	3,008,543
Transfers to other governments and the public Amortization	- 28,269	643,870 81,314	818,053	-	176,545	1,546,263	- 198,518	-	2,366,678 1,126,154	2,321,106 1,151,716
Amoruzation	20,209	01,514	010,033			<del></del>	170,310		1,120,134	1,131,/10
Total expenses	1,757,007	1,209,601	2,142,222	253,858	176,545	1,546,263	1,238,521	199,501	8,523,518	8,844,958
Annual surplus (deficit) before other	1,047,053	(47,697)	(310,987)	423,805	(31,758)	(278,151)	(2,843)	55,179	854,601	1,520,341
Other	-,,	(11,021)	(===,===)	,	(=-,,,==)	(=:=,===)	(=,= ==)	,		-,,-
Government grants and transfers related to										
capital - Provincial	-	-	723,398	-	-	-	-	-	723,398	50,000
Government grants and transfers related to										
capital - Federal			791,095						791,095	578,733
Annual surplus (deficit)	\$ 1,047,053	\$ (47,697)	\$ 1,203,506	\$ 423,805	\$ (31,758)	\$ (278,151)	\$ (2,843)	\$ 55,179	\$ 2,369,094	\$ 2,149,074